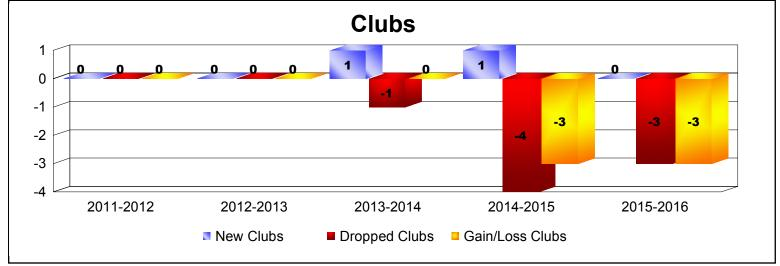
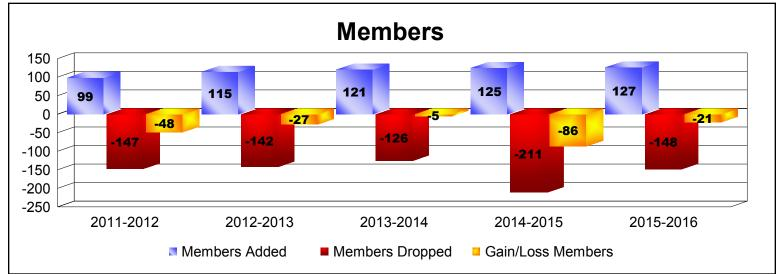
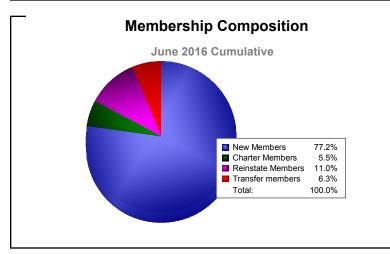
District 1 F

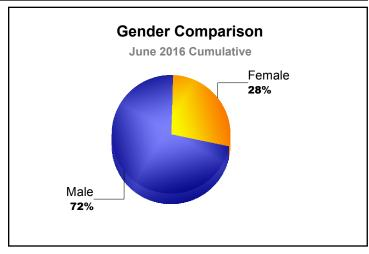
As of June 2016 Cumulative

Year	New Clubs	Dropped Clubs	Gain/ Loss Clubs	New Members	Charter Members	Reinstate Members	Transfer Members	Total Member Added	Total Members Dropped	Gain/ Loss Members
2011-2012	0	0	0	86	0	6	7	99	-147	-48
2012-2013	0	0	0	106	1	4	4	115	-142	-27
2013-2014	1	-1	0	93	22	3	3	121	-126	-5
2014-2015	1	-4	-3	92	20	12	1	125	-211	-86
2015-2016	0	-3	-3	98	7	14	8	127	-148	-21
Average	0	-2	-1	95	10	8	5	117	-155	-37









MBR0065 Page 1 of 1 9/15/2016 10:40:51AM